SELF-CONTAINED 20 WATT SOLAR ENGINE Solar Panel Solar Cell - Monocrystalline Silicon Rated Power (Pmp) 20 Watts Rated Voltage (Vmp) 18 VDC Rated Current (Imp) 1.1 Amps CE and TUV certified Solar Angle 7° (Flat) 44° (Standard) Solar Angle Upgrade 67° (Snow) Standard Battery Bank AGM 12V, 18 Ah - UL Recognized, field replaceable **Cold Weather Battery** AGM 12V, 16 Ah - UL Recognized, Bank Option field replaceable **Solar Engine Housing** A5052 Sheet Aluminum (Enclosure) Material 6061-T6 Aluminum (Mount) Solar Engine Dimensions 15.75" x 13.25" X 4.5" (40 x 33.7 x 11.5cm)* POWER MANAGEMENT Rated Usage 300 cycles per day, 25 second activation Charged Capacity Up to 30 days at rated usage SYSTEM PROTECTION Low Voltage Disconnect 9.5 VDC Over Current Protection 1.8 Amp PTC auto-reset fuse Self Monitoring Visual notification of sub-optimal operation COMMUNICATION **Band of Operation** ISM Band (902-928 MHz) Range Up to 0.5 miles (800 m) with line of sight **Network Addresses** 16 unique addresses to avoid interference between multiple crosswalk locations Compatibility Can communicate with other AB units SYSTEM OPTIONS Solar Engine Yellow, Black or Green Housing Colors (custom colors available) **Mounting Options** Round Pole Collars: 2.5", 3.5", 5" and 6" Square Wood Post Saddle: 4x4", 6x6" Telespar & U-Channel: 2' Side Mount Bracket: 12", 18" and custom lengths available Custom Mounts Available



SYSTEM OVERVIEW

Compliance	FHWA MUTCD Compliant FCC EMC Class A Verified
Standard Operation	Pedestrian Activated via push button or JSFT remote transmitters
Std. Operating Temperature	14°F to + 165°F (-10°C to +74°C)
Cold Weather Upgrade Option	-40°F to +176°F (-40°C to +80°C)
System Voltage	12 VDC
Packaged Dimensions	18" x 18" x 10" @ 33 lbs (45.72 x 45.72 x 25.40 cm @ 14.97 kg)

SIGNAL HEAD AND SOLAR ENGINE AVAILABLE WITH STANDARD COLOURS; YELLOW, BLACK, OR GREEN. CUSTOM COLOURS ARE ALWAYS AVAILABLE.



SALES

Toll-Free 1.800.990.2454 sales@jsftech.com


SUPPORT

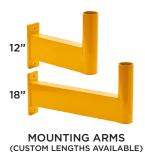
Toll-Free 1.800.990.2454 support@jsftech.com

ADDRESS 6582 Bryn Road, Victoria, BC V8M 1X6

WARRANTY 5-year Limited Warranty for defects in worksmanship and materials (excludes batteries and vandalism)





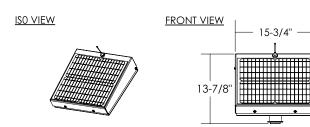


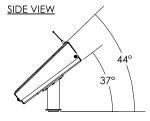


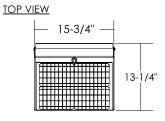
ROUND POLE MOUNT

WOOD SADDLE MOUNT

MOUNTING OPTIONS







AB-4400-20W

SYSTEM DRAWINGS